

Daily Derivatives & Market Report

CONTENTS

Page No.	Particulars
2	Market Summary
3	Nifty Futures – Derivatives Snap
4	Bank Nifty Futures – Derivatives Snap
5	Activity in Nifty Options
6	What do Nifty Technical suggest
7	Disclaimer

Index Trend Analysis

Pivot(Daily)	Close	S2	S1	Pivot	R1	R2	Daily	Weekly	Monthly
Nifty	11671	11536	11603	11674	11741	11812	Neutral	Buy	Buy
Sensex	39750	39275	39512	39762	39999	40248	Neutral	Buy	Buy
Nifty Futures	11672	11526	11599	11670	11743	11815	Neutral	Buy	Buy
Bank Nifty	24092	23567	23830	24084	24347	24601	Neutral	Buy	Sell
CNX IT	20877	20383	20630	20795	21043	21208	Neutral	Buy	Buy
CNX Midcap	16974	16755	16865	16937	17046	17119	Neutral	Neutral	Neutral
CNX Small Cap	5839	5765	5802	5833	5870	5900	Neutral	Buy	Neutral



Market Summary

Domestic Indices	Close	Points	% Chg
SENSEX	39749.85	-172.61	-0.43
NIFTY	11670.80	-58.80	-0.50
MIDCAP	14812.25	-1.78	-0.01
SMLCAP	14893.09	-82.67	-0.55
BSEFMC	11004.36	-113.13	-1.02
AUTO	17725.18	-169.29	-0.95
POWER	1712.94	-3.11	-0.18
REALTY	1765.38	-4.78	-0.27
BSE IT	21060.88	42.65	0.20
BANKEX	27643.81	-429.91	-1.75
OILGAS	11952.37	18.55	0.16
METAL	8083.72	-53.66	-0.66

		Pre.	%
Currency Futures	Close	Pts	Chg
25-Nov-20 USD-INR	74.61	0.54	0.72
25-Nov-20 EUR-INR	87.39	0.41	0.47
25-Nov-20 GBP-INR	96.71	0.62	0.65
25-Nov-20 JPY- INR	71.61	0.52	0.73

Advance/ Decline	Adv	Dec	Un Ch.
NSE	640	1243	99
BSE	1029	1560	187

FII/DII Capital Mkt*	Buy	Sell	Net
DII	3325.98	3579.39	(253.41)
FII	5606.53	6027.48	(420.95)

^{*}NOTE: - FII AND DII data figure is provisional

Market Commentary

Markets made a negative start of the day, ahead of the expiry of October derivatives contracts. Sentiments were dampened with report that India has reported a daily jump of nearly 50,000 Covid-19 cases, even as the tally has soared past the 8-million mark. The country's death toll has mounted to 120,563. Traders failed to get respite with domestic credit rating agency Crisil's report that financial conditions in India have staged a speedy recovery from the harrowing abyss they had been sent flailing into by the coronavirus disease pandemic in April, 2020.

In early afternoon deals, key indices cut losses, after Union Finance Minister Nirmala Sitharaman said that she was closely monitoring the progress of Micro Small Medium Enterprises (MSMEs), whom she called as the growth engine of the country. Addressing the Tech Sparks 2020, Sitharaman said, 'We have changed the definition of MSMEs and expanded the scope of MSMEs. Because of this change, more MSMEs have come into the system, and they've benefited from the schemes given by the government.' But, markets again added losses towards end of the trading session and finally closed the day on a lower note.

On the global front, European markets were trading higher, though gains were modest as record coronavirus infection rates emerged across some of the world's biggest economies. Asian markets settled mostly lower on Thursday, even after Japan's central bank maintained its monetary policy easing as widely expected, and raised its growth projections. The Policy Board of the BoJ headed by Haruhiko Kuroda voted 8-1 to retain the interest rate at -0.1 percent on current accounts that financial institutions maintain at the central bank. The bank will continue to purchase necessary amount of Japanese government bonds without setting an upper limit so that 10-year JGB yields will remain at around zero percent.

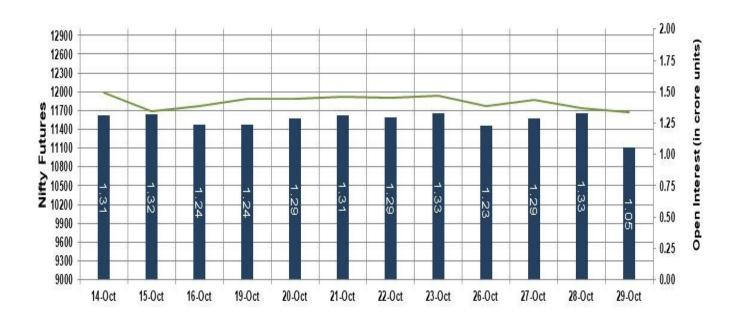
Market TO	Current	Previous	Net%
BSE CASH	2502	4012	(38)
NSE CASH	49414	55982	(12)
NSE FO	5428673	2901390	87

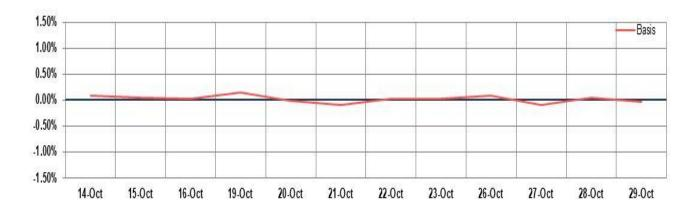
FII Derivatives	Buy	Sell	Net
Ind. Futures	7324.35	8983.53	(1659)
Ind. Options	176210	174436	5960
Stk. Futures	21653	21305	1468
Stk. Options	3028.68	2748.16	281

Thursday, October 29, 2020 2



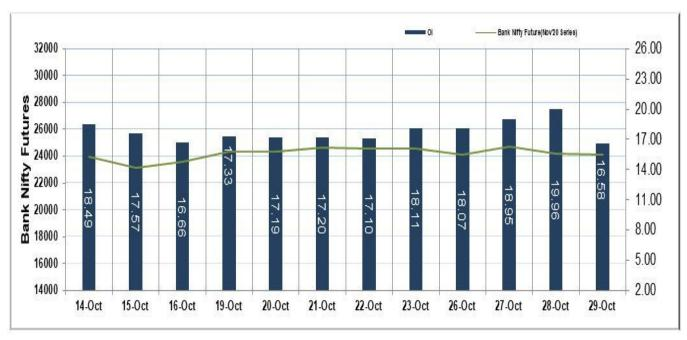
Nifty Futures

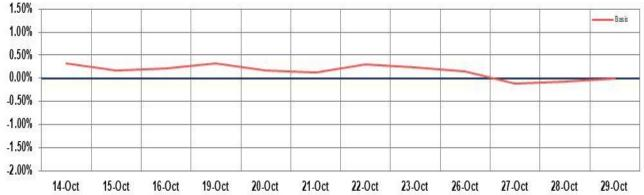






Bank Nifty Futures



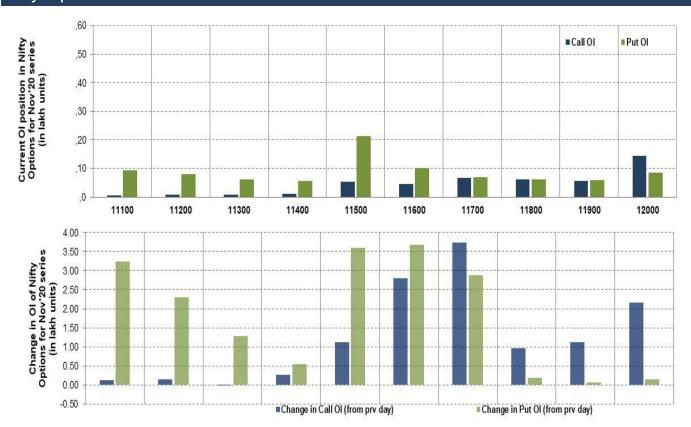


Thursday, October 29, 2020 4



5

Nifty Options



Note – Change in OI of Nifty Options refers to change from previous trading day Source-NSE, SIHL Derivatives Research (Institutional Equities)

- → Among Nifty calls 12,000 SP from the Nov month expiry was the most active call with an addition of 0.21 million in open interests.
- → Among Nifty puts 11,500 SP from the Nov month expiry was the most active put with an addition of 0.40 million in open interests.
- → The maximum OI outstanding for Calls was at 12,000 SP (1.45mn) and that for Puts was at 11,500 SP (2.13mn)



Nifty Technical & Indices Levels



Nifty Cash prices have settled at 11670.80 down by 0.50 percent from the previous close. On the upper side it has resistance of 11790 and 11880 levels, while lower side it has support of 11550 and 11460 levels. Intraday traders should be cautious and take position accordingly.



Disclaimer:

The InformSation provided by SMS or in newsletter or in any document has been prepared by Shah Investor's Home Ltd (SIHL). The Information provided by SMS or in newsletter does not constitute an offer or solicitation for the purchase or sale of any financial instrument or as an official confirmation of any transaction. The information contained herein is from publicly available data or other sources believed to be reliable, but we do not represent that it is accurate or complete and it should not be relied on as such. SIHL or any of its affiliates/ group companies shall not be in any way responsible for any loss or damage that may arise to any person from any inadvertent error in the information contained in this report or SMS. This Information provided by SMS, reports or in newsletter is provided for assistance only and is not intended to be and must not alone be taken as the basis for an investment decision. The user assumes the entire risk of any use made of this information. Each recipient of this Information provided by SMS, report or in newsletter should make such investigation as it deems necessary to arrive at an independent evaluation of an investment in the securities of companies referred to in this information provided by SMS, report or in newsletter (including the merits and risks involved), and should consult his own advisors to determine the merits and risks of such investment. The investment discussed or views expressed may not be suitable for all investors. This information is strictly confidential and is being furnished to you solely for your information.

The information should not be reproduced or redistributed or passed on directly or indirectly in any form to any other person or published, copied, in whole or in part, for any purpose. The information provided by report or SMS is not directed or intended for distribution to, or use by, any person or entity who is a citizen or resident of or located in any locality, state, country or other jurisdiction, where such distribution, publication, availability or use would be contrary to law, regulation or which would subject SIHL and affiliates/ group companies to any registration or licensing requirements within such jurisdiction. The distribution of this Information provided by SMS or in newsletter in certain jurisdictions may be restricted by law, and persons in whose possession this Information provided by SMS or in newsletter comes, should inform themselves about and observe, any such restrictions. The information given or Information provided by SMS, report or in newsletter is as of the date of the issue date of report or the date on which SMS provided and there can be no assurance that future results or events will be consistent with this information. This information is subject to change without any prior notice. SIHL reserves the right to make modifications and alterations to this statement as may be required from time to time. However, SIHL is under no obligation to update or keep the information current.

Nevertheless, SIHL is committed to providing independent and transparent recommendation to its client and would be happy to provide any information in response to specific client queries. Neither SIHL nor any of its affiliates, group companies, directors, employees, agents or representatives shall be liable for any damages whether direct, indirect, special or consequential including lost revenue or lost profits that may arise from or in connection with the use of the information. Past performance is not necessarily a guide to future performance. The disclosures of interest statements incorporated in the Information provided by SMS, report or in newsletter are provided solely to enhance the transparency and should not be treated as endorsement of the views expressed in the report. The analyst for this report certifies that all of the views expressed in this report accurately reflect his or her personal views about the subject company or companies and its or their securities, and no part of his or her compensation was, is or will be, directly or indirectly related to specific recommendations or views expressed in this report.

About Us:

Shah Investor's Home Ltd (SIHL) is an ISO 9001:2008 Certified financial Services Company established in 1994 at Ahmadabad, Gujarat. Customer satisfaction is guaranteed through our diversified product portfolio, professional management and customer first attitude. SIHL was the first broking house in Gujarat with membership in National Securities Depository Ltd (NSDL) and was the first broking name providing services in NSE F&O in Ahmedabad. Today, SIHL ranks among the top most players in Gujarat in retail stock broking area with 45 branches, 350 franchisee across India and providing service to more than 1,25,000 clients.

Thursday, October 29, 2020 7